

## **PICKENS COUNTY**

SCHOOL SYSTEM SNAPSHOT: 2020 EDITION\*
377 Ladow Center Circle | Carrollton, AL 35447 | (205) 367-2081

Superintendent Board Members Jamie Chapman

Annie P. Jackson, Debbie Holley, Gene Dawkins, Frankie Spencer, Oscar Sam Wiggins

#### By the Numbers

	Schools <sup>1</sup>	8
¥1	Students/ADM <sup>2</sup>	2,560
×	Free & Reduced Lunch	<b>72</b> %
	Community Eligibility Program	51%
	Number of Route Buses <sup>3</sup>	42
	State-Funded Buses <sup>4</sup>	26%
	Students Bused	1,743
Å	Full-Time Employees	336
••	Teachers	161
	Principals/ Assistant Principals	12
	Counselors	10
	Librarians	7
	Other Certified Employees	7
	Support Personnel	139

<sup>&</sup>lt;sup>1</sup> Schools with enrollment, including Alternative and Career Technical Education



\$1,992,209

Cost of One Month's Operation 5

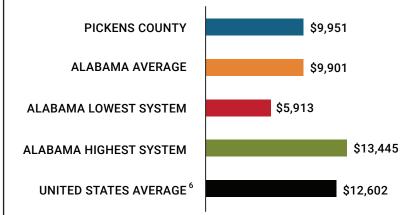


1.22

Number of Months Reserve Balance

# **Compare Your School System**

**Total Per-Pupil Expenditures (PPE)** 



### **Pickens County**

**Per Pupil Expenditures** 

Federal PPE Rank 46
State PPE Rank 20
Local PPE Rank 95



Per Pupil Expenditures among 137 systems

OVERALL SYSTEM RANK 57

 $<sup>^{\</sup>rm 2}$  Average Daily Membership

 $<sup>^{\</sup>rm 3}$  Data collected in FY16 and used for FY18 funding

 $<sup>^{\</sup>rm 4}$  Percent of school system bus fleet renewal eligible for state funding

 $<sup>^{\</sup>rm 5}$  Calculation excludes Transportation Fleet Renewal and Public School Fund Capital Outlay

 $<sup>^{\</sup>rm 6}$  2017-2018 NEA Rankings of the States

#### **School System Revenue**

#### How was your school system funded?<sup>1</sup>

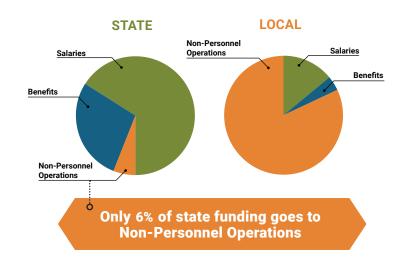


#### **School System Spending**

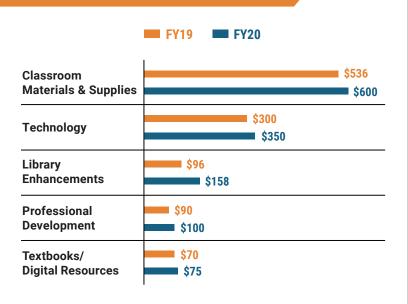
How did your school system spend state & local dollars?<sup>1</sup>

	STATE SPENDING <sup>2,3</sup>	LOCAL SPENDING <sup>2</sup>
Salaries	\$11,989,553	\$542,070
Benefits	\$4,932,313	\$158,941
Non-Personnel Operations	\$1,165,191	\$3,107,701
TOTAL	\$18,087,058	\$3,808,711

<sup>&</sup>lt;sup>1</sup>Revenues and expenditures may contain nominal variances



#### **Instructional Support**



# Educational Advancement & Technology Fund



<sup>4</sup>These one-time supplemental funds may be used for repairs and deferred maintenance, classroom instructional supplies, insurance for facilities, transportation, technology and school safety measures.

#### **System Debt**

TOTAL DEBT 5 DEBT PER STUDENT \$10,622,302 \$4,149

<sup>5</sup>The debt totals in system audit reports may differ due to audit adjustments



**Sally Smith, J.D.** *Executive Director* 

**Lissa Tucker, J.D.**Director of Government Relations

43 South Jackson Street Montgomery, Alabama 36104

<sup>&</sup>lt;sup>2</sup> Does not include debt service or capital outlay

<sup>&</sup>lt;sup>3</sup> Includes 10-mill match